

Study Details

Study Number: MMP00XX

Study Revision: 0

Date Completed: 11-10-2015

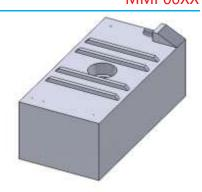
Completed By: D. Mauck
Customer: CONFIDENTIAL

Vessel Model: ---Vessel Length: <26' Static Tip: 1.5° Bow Up
Tank Part Number: FTA000967BR

Tank Material: XLPE


Tank Wall Thickness:0.235 (0.275)Tank Orientation:Fill -> BowFuel System Type:Pressure

100% Fill: 58.4 gallons



Fuel Capacity

BOW



@ Static Tip51.9 gallons (88.8%)



@ 4° Bow Up 55.5 gallons (94.9%)

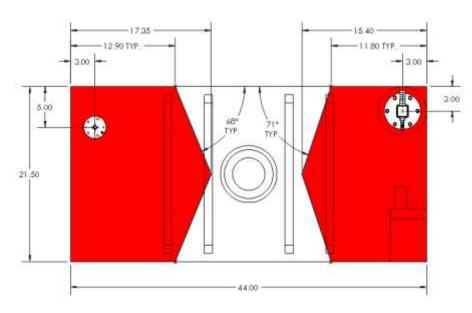


Max Allowable Fill (95%): 55.6 gallons

@ 4° Bow Down 46.9 gallons (80.2%)

Component Placement & Selection





Each highlighted area must contain the centerline of at least 1 vent.

Component	Qty	Part Number	Supplier	Special Instructions
Fluid Level Valve	1	SPAFLV002-00X	Moeller	On 0.25" boss.
Vent Valve	1	SPAGRV001-00X	Moeller	